


2023 Graphic Designing Course

#### **Prepared By:**

Ideabox Learning Academy



#### WHAT WE DO?



LEARN IDEABOX is one of the leading institute of digital marketing Training and certification, helping individuals and businesses achieve success in the fast-paced world of online marketing. Our programs are designed to equip you with the knowledge and skills needed to stay ahead of the competition and drive measurable results for your business. We offer a wide range of courses to suit your needs, from foundational programs that cover the basics of digital marketing to advanced courses that dive deep into specific areas like social media marketing, SEO, PPC advertising, and more. Our curriculum is constantly updated to reflect the latest trends and best practices in the industry, ensuring that you receive the most relevant and comprehensive training possible.



# Who can learn ? GRAPHIC DESIGNING:


- STUDENTS
- PROFESSIONALS
- JOB SEEKERS
- FREELANCERS
- ENTREPRENEUR/
  BUSINESS OWNER



# What WEPROVIDE

- Certificate for Completion
- 3-Mo/ 6 Mo Duration
- Hands-On Practice
- Freelancing Strategies
- ( Placement Guarantee





- Know your basics! Graphic Design principles.
- Introduction to the User Interface.
- Document Window modifications.
- Various Selection tools.

Creating images with transparent backgrounds using the :

- Magic Wand Selection Tool
- Quick Selection Tool
- Transformation and masking skills:
  - Transformation options
  - Masks: Clipping Mask
  - Masks: Layer Mask using shapes
- Functions of the pen tool.
- Mini project Applying the tools learnt to create a logo template





#### Photos Editing using:

- Placing text behind objects
- Using the stylize options
- Making use of 3d text
- Manipulating the paper cutout effect
- Wrapping text even around complex objects
- Using the vanishing point for shifting perspectives.
- Creation of a poster by using the concepts of blending modes.
- Editing Photo in camera raw filter
- Spot healing brush tool, healing brush tool, patch tool, red eye tool, brush tool





 Use of an existing images by rasterizing and converting into a smart
 digital poster with fonts typography, use of blend mode





- Using Adjustment layers.
- Introduction to Smart objects.
- Introduction to filters/ Filter gallery.
- Sharpen, Stylize, Noise & different blurs.
- Motion Blur effect in detail.
- Field blur for text
- Clone stamp tool, pattern tool, history brush tool, art history tool
- Eraser tool, background eraser tool magic eraser, gradient tool paint bucket tool PS





- Pen tool, freeform pen tool, horizontal type tool, vertical type tool
- Importance of Color modes.
- RGB and CMYK conversion.
- Change the color of complex objects with gradients.
- Designing and creating a collage.
- Adjustments, Exposure, Curves Color Balance,
- Black & White, Selective Color, Match color
   Desaturate, Replace color





- Designing a flayer and a book cover.
- Creating a business card and an e-invite.

#### Class-7

Define Brush Preset, Define Pattern,

- Free Transform, Scale, Rotate, Distort, Skew,
   Content-Aware Scale, Perspective
- Filters, Liquify, Image resizing
- GIF creation using Layers.
- Creating Mockups Brand Identity.

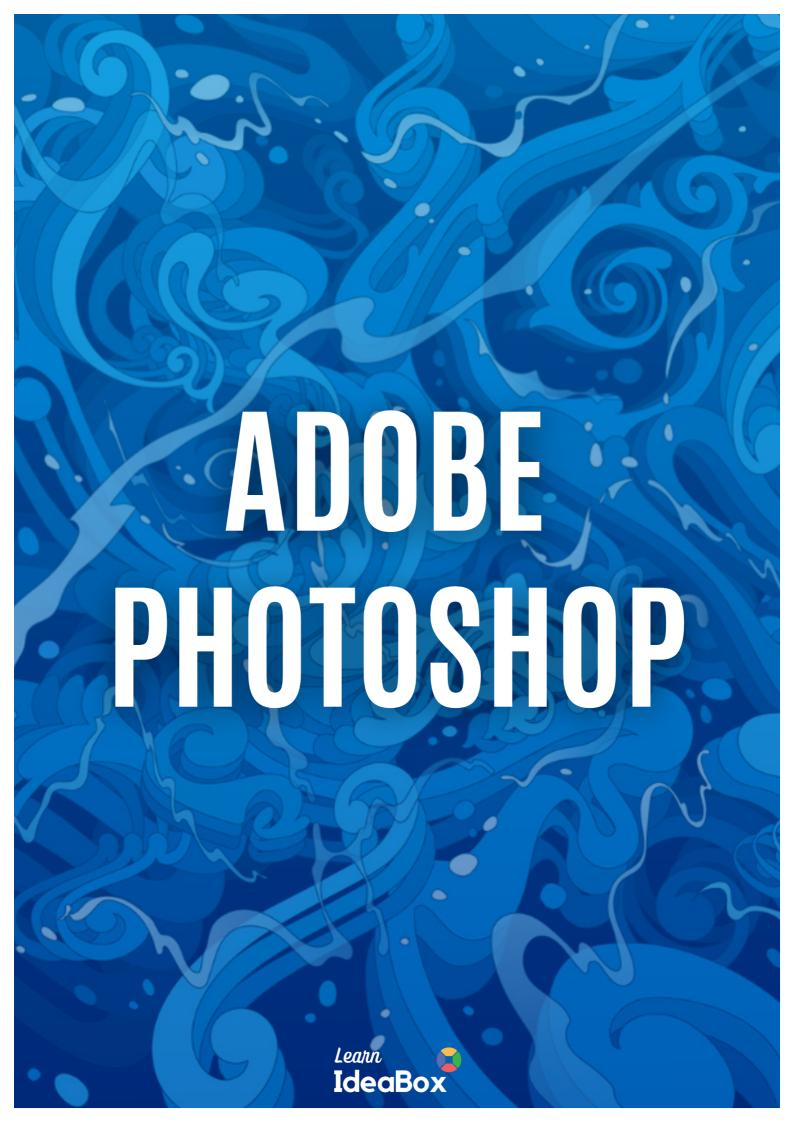




- Work smarter, faster! Introduction to Artboards.
- Batch creation.
- Layout and blocking template pages.
- Automation in photoshop.
- Using Blending Options
- Photo Manipulations for creating unreal images.







- Introduction of the UI.
- Document Window modifications.
- Usage of the various Selection tools.
- Creating and editing shapes.
- Application of color theory.
- Make a Poster for hire template design





- Pen tool / Pencil tool.
- Offset path tool.
- Text tool. Text transformation.
- Character styles/ Paragraph styles
- Draw using the shape builder tool.
- Using the curvature tool.
- Creating a vector illustration from scratch.
- **T-shirt design** Illustrating a minimal t-shirt design.





## Day-11

Creating a Digital illustration from scratch.

#### Class-12

Using Illustrator for typography, lettering and calligraphy.

- Importing images.
- Grouping and ungrouping of objects.
- Pathfinder tool.
- Mastering the corners with the corner widget.
- Using the brushes.
- Using the blend tool and masks.
- Masking an image inside text
- From Illustrations to merchandise how to make your art marketable.



- Transform tool.
- Creating Repeating patterns design sources for logo sets.
- Master the layers panel.
- Using RGB and CMYK colors.
- Saving files as jpegs.
- How to import and vectorize images.
- Speed up your flow using paths.





- Creating a Character Illustration with shapes and forms
- Adding the surroundings to the illustration

## Class-15

**Revamping your design!** - How to change all the colors with recolor.

- Using the gradient mesh.
- Ad creation! Duotone image effect.
- Changing the default font and swatches.
- Make quick mockups! Introduction to 3d effects.
- Collage Creation –Best practices for creating and using mood boards.



- Enhancing Vector Designs:
- Adding surrounding stroke lines.
- Creating multiple lines that blend.
- Setting up gradients.
- Gradient panel adjustment.
- Using Blurring effects with gradients.
- the importance and usage of color palettes.
- Making a **seamless color palette**.





## Day-17

#### **Company branding**

- Logo design
- Font reinvention
- Letterhead
- Goodies and Poster formatting







BE EDUCATED, BE EMPOWERED!

- • •
- . . .
- . . .
- • •
- • •



Hope this details helps you.

#### Our Website

- https://learn.ideaboxtechnology.com/
- f lo in @learn.ideabox
- 2nd Floor, Above Kalyan Dryfruits, Near NavBharat School, Road no.7 Ashok Nagar, Udaipur (313001) Raj. India.



## MODULES

- 1. Introduction to Branding & Digital Marketing
- 2. Web Design
- 3. Lead Generation
- 4. Email Marketing
- 5. Content Marketing
- 6.PPC Advertising, Google AdWords
- 7. Facebook Marketing
- 8. Video Marketing
- 9. LinkedIn Marketing
- 10. Instagram Marketing
- 11. Pinterest Marketing
- 12. SEO (Search Engine Optimization)
- 13. SEM (Search Engine Marketing)
- 14. App store optimization's
- 15. Media Buying & Ad Exchange
- 16. Google Analytics
- 17. Basics of Graphic Design
- 18. Professional Blogging
- 19. Mobile Marketing
- 20. Online Reputation Management
- 21. Influencer Marketing
- 22. Marketing & Sales Automation
- 23. Resume Building & skill development
- 24. Ad sense
- 25. Competitor Analysis
- 26. Affiliate marketing
- 27. Money Making strategies through digital marketing.
- 28. Freelancing With Digital Marketing
- 29. Idea Generation & Content Creation
- 30. Sales training
- 31. Management fundamentals
- 32. Personal branding using digital marketing

